#### Day 6: Unsupervised scaling models

Kenneth Benoit

Quantitative Analysis of Textual Data

November 4, 2014

#### Unsupervised methods scale distance

- ► Text gets converted into a quantitative matrix of features
  - words, typically
  - could be dictionary entries, or parts of speech
- Language is irrelevant
- Different possible definitions of distance
  - see for instance summary(pr\_DB) from proxy library
- Works on any quantitative matrix of features

## Parametric v. non-parametric methods

- Parametric methods model feature occurrence according to some stochastic distribution, typically in the form of a measurement model
  - for instance, model words as a multi-level Bernoulli distribution, or a Poisson distribution
  - word effects and "positional" effects are unobserved parameters to be estimated
- Non-parametric methods typically based on the Singular Value Decomposition of a matrix
  - correspondence analysis
  - factor analysis
  - other (multi)dimensional scaling methods

#### Parametic scaling model: Model counts as Poisson

- Many dependent variables of interest may be in the form of counts of discrete events— examples:
  - international wars or conflict events
  - traffic incidents
  - deaths
  - word count given an underlying orientation
- ▶ Characteristics: these Y are bounded between  $(0, \infty)$  and take on only discrete values  $0, 1, 2, \ldots, \infty$
- ▶ Imagine a social system that produces events randomly during a fixed period, and at the end of this period only the total count is observed. For N periods, we have  $y_1, y_2, \ldots, y_N$  observed counts

#### Poisson data model first principles

- 1. The probability that two events occur at precisely the same time is zero
- 2. During each period i, the event rate occurrence  $\lambda_i$  remains constant and is independent of all previous events during the period
  - note that this implies no contagion effects
  - also known as Markov independence
- 3. Zero events are recorded at the start of the period
- 4. All observation intervals are equal over i

#### The Poisson distribution

$$f_{Poisson}(y_i|\lambda) = \begin{cases} rac{e^{-\lambda}\lambda^{y_i}}{y_i!} & \forall \ \lambda > 0 \ ext{and} \ y_i = 0, 1, 2, \dots \\ 0 & ext{otherwise} \end{cases}$$
 $Pr(Y|\lambda) = \prod_{i=1}^n rac{e^{-\lambda}\lambda^{y_i}}{y_i!}$ 
 $\lambda = e^{X_i\beta}$ 
 $E(y_i) = \lambda$ 
 $Var(y_i) = \lambda$ 

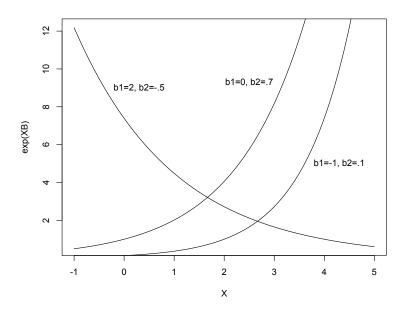
#### Systematic component

- $\lambda_i > 0$  is only bounded from below (unlike  $\pi_i$ )
- ▶ This implies that the effect cannot be linear
- Hence for the functional form we will use an exponential transformation

$$\mathsf{E}(Y_i) = \lambda_i = e^{X_i\beta}$$

 Other possibilities exist, but this is by far the most common – indeed almost universally used – functional form for event count models

## Exponential link function



## Likelihood for Poisson

$$L(\lambda|y) = \prod_{i=1}^{N} \frac{e^{-\lambda_{i}} \lambda_{i}^{y_{i}}}{y_{i}!}$$

$$\ln L(\lambda|y) = \sum_{i=1}^{N} \ln \left[\frac{e^{-\lambda_{i}} \lambda_{i}^{y_{i}}}{y_{i}!}\right]$$

$$= \sum_{i=1}^{N} \left\{\ln e^{-\lambda_{i}} + \ln(\lambda_{i}^{y_{i}}) + \ln\left(\frac{1}{y_{i}!}\right)\right\}$$

$$= \sum_{i=1}^{N} \left\{-\lambda_{i} + y_{i}\ln(\lambda_{i}) - \ln(y_{i}!)\right\}$$

$$= \sum_{i=1}^{N} \left\{-e^{X_{i}\beta} + y_{i}\ln e^{X_{i}\beta} - \ln y_{i}!\right\}$$

$$\propto \sum_{i=1}^{N} \left\{-e^{X_{i}\beta} + y_{i}X_{i}\beta\right\}$$

$$\ln L(\beta|y) \propto \sum_{i=1}^{N} \left\{X_{i}\beta y_{i} - e^{X_{i}\beta}\right\}$$

## The Poisson scaling "wordfish" model

#### Data:

 $ightharpoonup 
m{Y}$  is N (speaker) imes V (word) term document matrix  $V\gg N$ 

#### Model:

$$P(Y_i \mid \theta) = \prod_{j=1}^{V} P(Y_{ij} \mid \theta_i)$$

$$Y_{ij} \sim \text{Poisson}(\lambda_{ij})$$

$$\log \lambda_{ij} = (\log) \alpha_i + \theta_i \beta_j + \psi_j$$
(POIS)

#### Estimation:

▶ Easy to fit for large V (V Poisson regressions with  $\alpha$  offsets)

# Model components and notation

$$\log \lambda_{ij} = \alpha_i + \theta_i \beta_j + \psi_j$$

Element	Meaning
i	indexes documents
j	indexes word types
$\theta_i$	the unobservable "position" of document i
$\beta_j$	word parameters on $ heta$ – the relationship of word $j$ to
	document position
$\psi_{m{j}}$	word "fixed effect" (function of the frequency of word $j$ )
$\alpha_i$	document "fixed effects" (a function of (log) document
	length to allow estimation in Poisson of an essentially
	multinomial process)

#### "Features" of the parametric scaling approach

- Standard (statistical) inference about parameters
- Uncertainty accounting for parameters
- Distributional assumptions are made explicit (as part of the data generating process motivating the choice of stochastic distribution)
  - conditional independence
  - stochastic process (e.g.  $\mathsf{E}(Y_{ij}) = \mathsf{Var}(Y_{ij}) = \lambda_{ij}$ )
- Permits hierarchical reparameterization (to add covariates)
- ► Generative model: given the estimated parameters, we could generate a document for any specified length

## Some reasons why this model is wrong

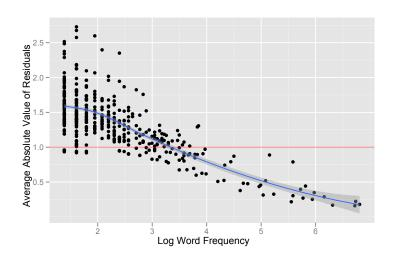
- Words occur in order Unless you are Yoda: "No more training do you require. Already know you that which you need."
- Words occur in combinations (as collocations) "carbon tax" / "income tax" / "inhertiance tax" / "capital gains tax" /" bank tax"
- Sentences (and topics) occur in sequence (extreme serial correlation)
- Style may mean means we are likely to use synonyms very probable. In fact it's very distinctly possible, to be expected, odds-on, plausible, imaginable; expected, anticipated, predictable, predicted, foreseeable.)
- ▶ Rhetoric may lead to repetition. ("Yes we can!") anaphora

## Assumptions of the model (cont.)

- ▶ Poisson assumes  $Var(Y_{ij}) = E(Y_{ij}) = \lambda_{ij}$
- ► For many reasons, we are likely to encounter overdispersion or underdispersion
  - overdispersion when "informative" words tend to cluster together
  - underdispersion could (possibly) occur when words of high frequency are uninformative and have relatively low between-text variation (once length is considered)
- ► This should be a word-level parameter

#### Overdispersion in German manifesto data

(data taken from Slapin and Proksch 2008)



## One solution: Model overdispersion

Lo, Proksch, and Slapin:

Poisson(
$$\lambda$$
) =  $\lim_{r \to \infty} NB\left(r, \frac{\lambda}{\lambda + r}\right)$   
 $Y_{ij} \sim NB\left(r, \frac{\lambda_{ij}}{\lambda_{ij} + r}\right)$ 

where the variance inflation parameter r varies across documents:

$$Y_{ij} \sim \mathrm{NB}\left(r_i, \frac{\lambda_{ij}}{\lambda_{ij} + r_i}\right)$$

#### Relationship to multinomial

If each feature count  $Y_{ij}$  is an independent Poisson random variable with mean  $\mu_{ij}$ , then we can formulate this as the following log-linear model:

$$\log \mu_{ij} = \lambda + \alpha_i + \psi_j^* + \theta_i \beta_j^* \tag{1}$$

where the log-odds that a generated token will fall into feature category j relative to the last feature J is:

$$\log \frac{\mu_{ij}}{\mu_{ij}} = (\psi_j^* - \psi_j^*) + \theta_i(\beta_j^* - \beta_j^*)$$
 (2)

which is the formula for multinomial logistic

## Current project: exploring relationship to 2PL IRT

Specifically, "wordfish" appears to be a version of Bock's (1972) nominal response model

Cf. Benoit and Daubler (2014)

#### Poisson/multinomial process as a DAG

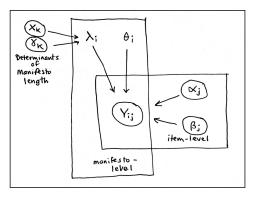


Figure 2: Directed acyclic graph of the one-dimensional Poisson IRT for document and item parameters to category counts  $Y_{ij}$ 

#### How to estimate this model

#### Iterative maximimum likelihood estimation:

- ▶ If we knew  $\Psi$  and  $\beta$  (the word parameters) then we have a Poisson regression model
- ▶ If we knew  $\alpha$  and  $\theta$  (the party / politician / document parameters) then we have a Poisson regression model too!
- ► So we alternate them and hope to converge to reasonable estimates for both
- ▶ Implemented in the austin package as wordfish

An alternative is of course MCMC with a Bayesian formulation (implemented in quanteda as wordfishMCMC())

#### Marginal maximum likelihood for wordfish

# Start by guessing the parameters

#### Algorithm:

- Assume the current party parameters are correct and fit as a Poisson regression model
- Assume the current word parameters are correct and fit as a Poisson regression model
- ▶ Normalize  $\theta$ s to mean 0 and variance 1

#### Repeat

#### Identification

The scale and direction of  $\theta$  is undetermined — like most models with latent variables

To identify the model in Wordfish

- Fix one  $\alpha$  to zero to specify the left-right direction (Wordfish option 1)
- Fix the  $\hat{\theta}$ s to mean 0 and variance 1 to specify the scale (Wordfish option 2)
- Fix two  $\hat{\theta}$ s to specify the direction and scale (Wordfish option 3 and Wordscores)

Note: Fixing two reference scores does not specify the policy domain, it just identifies the model

## Or: Use non-parametric methods

- ► Non-parametric methods are algorithmic, involving no "parameters" in the procedure that are estimated
- ► Hence there is no uncertainty accounting given distributional theory
- Advantage: don't have to make assumptions
- Disadvantages:
  - cannot leverage probability conclusions given distribtional assumptions and statistical theory
  - results highly fit to the data
  - not really assumption-free, if we are honest

#### Correspondence Analysis

- ► CA is like factor analysis for categorical data
- Following normalization of the marginals, it uses Singular Value Decomposition to reduce the dimensionality of the word-by-text matrix
- This allows projection of the positioning of the words as well as the texts into multi-dimensional space
- ► The number of dimensions as in factor analysis can be decided based on the eigenvalues from the SVD

#### Singular Value Decomposition

▶ A matrix  $\mathbf{X}_{i \times j}$  can be represented in a dimensionality equal to its rank k as:

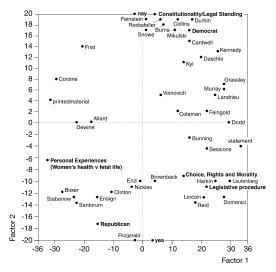
$$\mathbf{X}_{i\times j} = \mathbf{U}_{i\times k} \, \mathbf{d}_{k\times k} \, \mathbf{V}'$$
(3)

- ► The **U**, **d**, and **V** matrixes "relocate" the elements of **X** onto new coordinate vectors in *n*-dimensional Euclidean space
- Row variables of X become points on the U column coordinates, and the column variables of X become points on the V column coordinates
- ► The coordinate vectors are perpendicular (orthogonal) to each other and are normalized to unit length

#### Correspondence Analysis and SVD

- ▶ Divide each value of X by the geometric mean of the corresponding marginal totals (square root of the product of row and column totals for each cell)
  - ightharpoonup Conceptually similar to subtracting out the  $\chi^2$  expected cell values from the observed cell values
- Perform an SVD on this transformed matrix
  - ► This yields singular values **d** (with first always 1.0)
- ▶ Rescale the row (**U**) and column (**V**) vectors to obtain canonical scores (rescaled as  $U_i \sqrt{f_{..}/f_{j.}}$  and  $V_j \sqrt{f_{..}/f_{j.}}$ )

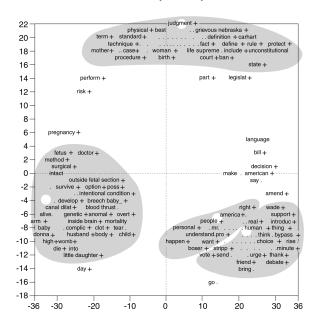
#### Example: Schonhardt-Bailey (2008) - speakers



	Eigenvalue	% Association	% Cumulative	
Factor 1	0.30	44.4	44.4	
Factor 2	0.22	32.9	77.3	

Fig. 3. Correspondence analysis of classes and tags from Sanata debates on Partial Birth Abortion Ren Act

#### Example: Schonhardt-Bailey (2008) - words



#### How to get confidence intervals for CA

- ► There are problems with bootstrapping: (Milan and Whittaker 2004)
  - rotation of the principal components
  - inversion of singular values
  - reflection in an axis

- Ignore the problem and hope it will go away
  - ► SVD-based methods (e.g. correspondence analysis) typically do not present errors
  - and traditionally, point estimates based on other methods have not either

#### Analytical derivatives

- Using the multinomial formulation of the Poisson model, we can compute a Hessian for the log-likelihood function
- ▶ The standard errors on the  $\theta_i$  parameters can be computed from the covariance matrix from the log-likelihood estimation (square roots of the diagonal)
- The covariance matrix is (asymptotically) the inverse of the negative of the Hessian (where the negative Hessian is the observed Fisher information matrix, a.ka. the second derivative of the log-likelihood evaluated at the maximum likelihood estimates)
- ▶ Problem: These are too small

 Parametric bootstrapping (Slapin and Proksch, Lewis and Poole)

Assume the distribution of the parameters, and generate data after drawing new parameters from these distributions. Issues:

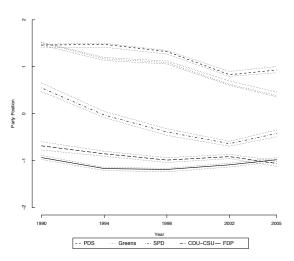
- slow
- relies heavily (twice now) on parametric assumptions
- requires some choices to be made with respect to data generation in simulations
- Non-parametric bootstrapping
- (and yes of course) Posterior sampling from MCMC

- Non-parametric bootstrapping
  - draw new versions of the texts, refit the model, save the parameters, average over the parameters
  - slow
  - not clear how the texts should be resampled

► For MCMC: from the distribution of posterior samples

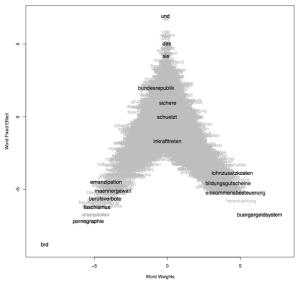
# Parametric Bootstrapping and analytical derivatives yield "errors" that are too small

Left-Right Positions in Germany, 1990-2005 including 95% confidence intervals



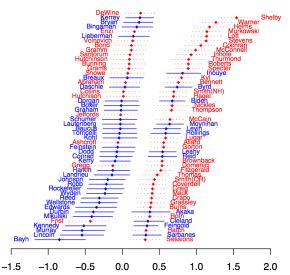
#### Frequency and informativeness

 $\Psi$  and  $\beta$  (frequency and informativeness) tend to trade-off



#### Plotting $\theta$

Plotting  $\theta$  (the ideal points) gives estimated positions. Here is Monroe and Maeda's (essentially identical) model of legislator positions:



#### **Dimensions**

How infer more than one dimension?

This is two questions:

- How to get two dimensions (for all policy areas) at the same time?
- ▶ How to get one dimension for each policy area?

#### Interpreting multiple dimensions

To get one dimension for each policy area, split up the document by hand and use the subparts as documents (the Slapin and Proksch method)

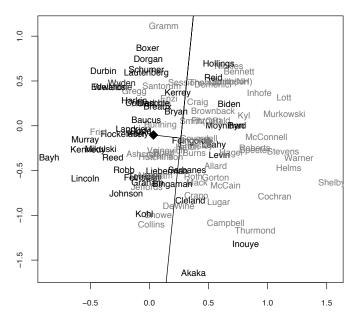
There is currently *no* implementation of Wordscores or Wordfish that extracts two or more dimensions at once

▶ But since Wordfish is a type of factor analysis model, there is no reason in principle why it could not

# Interpreting scaled dimensions

- ▶ How to interpret  $\hat{\theta}$ s substantively? assert...
- ▶ Billy Joe Jimbob's "Make a Wish Foundation"

#### The hazards of ex-post interpretation illustrated



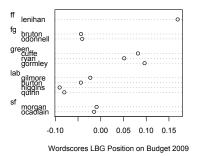
## (Billy Joe Jimbob)

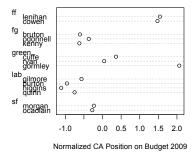


#### Interpreting scaled dimensions

- Another (better) option: compare them other known descriptive variables
- Hopefully also validate the scale results with some human judgments
- ► This is necessary even for single-dimensional scaling
- And just as applicable for non-parametric methods (e.g. correspondence analysis) as for the Poisson scaling model

#### What happens if we include irrelevant text?





# What happens if we include irrelevant text?



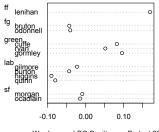
John Gormley: leader of the Green Party and Minister for the Environment, Heritage and Local Government

"As leader of the Green Party I want to take this opportunity to set out my party's position on budget 2010..."

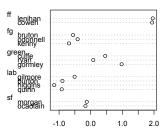
[772 words later]

"I will now comment on some specific aspects of my Department's Estimate. I will concentrate on the principal sectors within the Department's very broad remit ..."

#### Without irrelevant text



Wordscores LBG Position on Budget 2009



Normalized CA Position on Budget 2009